# Underwater Acoustic Source Localization using Closely-spaced Hydrophone Pairs

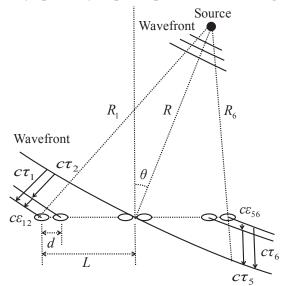
Min Seop Sim<sup>1†</sup>, Bok Kyoung Choi<sup>1</sup>, Byoung Nam Kim<sup>1</sup>, and Kyun Kyung Lee<sup>2</sup> (<sup>1</sup>Korea Institute of Ocean Science and Technology; <sup>2</sup>Kyungpook National Univ.)

## 1. Introduction

A lot of array is available to estimate the underwater acoustic source localization. Source position is found by line array like the TASS, frank array using the beamforming and band analysis. In case of, LBL(Long Base Line), SBL(Short Base Line), USBL(Ultra Shortt Base Line) system are widely used for military, industrial purposes by accuracy of estimation take a advantage of pinger. In this study, closely-spaced hydrophone pairs array is proposed for underwater source position estimation. Array is composed of 3 pairs placed on equivalent line that are a coupled of closely-spaced hydrophone. The point of acoustic source is estimated by performing wavefront curvature analysis and geometry analysis[1,2,3]. Proposed array is not affected by multipath signal because of distance between closely-spaced sensor. The validity of the array is confirmed through the simulation which is use the acoustic signal synthesized by eigenray.

## 2. Geometry of array

The geometry of array between target and closely-spaced hydrophone pairs is shown as **Fig. 1**.



-----

Fig. 1 Geometry of array.

kklee@ee.knu.ac.kr

For the range of acoustic source from array, distance  $R_1$  and  $R_6$  are respectively,

$$R_1 = R + c\tau_1$$
$$R_6 = R + c\tau_6$$

where the sound speed is c, the time-delay between source and sensor is  $\tau$ . Each time-delay can be written

$$c\tau_{1} = \sqrt{R^{2} + L^{2} + 2RL\sin\theta} - R$$
$$= R \left[ \left( 1 + \frac{L^{2}}{R^{2}} + \frac{2L}{R}\sin\theta \right)^{\frac{1}{2}} - 1 \right]$$
$$c\tau_{6} = R \left[ \left( 1 + \frac{L^{2}}{R^{2}} - \frac{2L}{R}\sin\theta \right)^{\frac{1}{2}} - 1 \right].$$

We can use taylor expansion to time-delay by substituting  $x = \frac{L^2}{R^2} + \frac{2L}{R} \sin \theta$ . Time-delay is replaced with following equations.

$$c\tau_1 \cong Lsin\theta + \frac{L^2}{2R}cos^2\theta$$
  
 $c\tau_6 \cong -Lsin\theta + \frac{L^2}{2R}cos^2\theta$ 

The range of underwater source can be obtained by solving simultaneous equation.

$$R = \frac{L^2 \cos^2 \theta}{c(\tau_1 + \tau_6)}$$

The range is shown as below equation. Delay  $\tau_1$ ,  $\tau_6$  are replacement with time-delay  $\varepsilon_{12}$ ,  $\varepsilon_{56}$  at closely-spaced hydrophone pairs.

$$R = \frac{L^2 \cos^2 \theta}{c(\tau_2 + \tau_5) + c(\varepsilon_{12} - \varepsilon_{56})}$$

$$R = \frac{(L-d)^2 \cos^2\theta}{c(\tau_2 + \tau_5)}$$

Finally, like below equations, underwater acoustic source location can be written

$$R = \frac{2L(d^2 - c^2 \varepsilon_{34}^2)}{cd(\varepsilon_{12} - \varepsilon_{56})},$$
$$\theta = \sin^{-l} \left(\frac{c\varepsilon_{34}}{d}\right).$$

### 3. Simulation

The validity of the array is confirmed through the simulation which is use the acoustic signal synthesized by eigenray. The range *R* is 1 kmand the bearing is  $0^{\circ} \sim 45^{\circ}$ . The signal-to-noise ratio(SNR) is  $10\text{dB} \sim 20\text{dB}$ . Widely-spaced hydrophone distance is 20m. Closely-spaced hydrophone distance is 1m. Following figures are result of monte-calro simulation. Time-delay of the closely-spaced hydrophone pair is obtainable from cross-correlation.

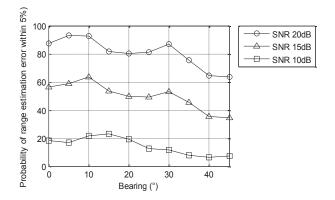


Fig. 2 Range estimation(probability VS bearing)

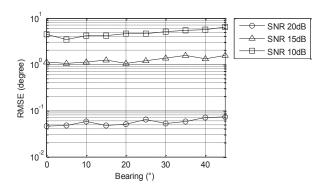


Fig. 3 Bearing estimation(RMSE VS bearing)

In Fig. 2, the better probability of range estimation is, the smaller bearing is. Because range resolution

is good when the array aperture is long. In Fig. 3, the bearing estimation performance is steady. The synthesized signal used for simulation that is include multi-path environment. But performance degradation is not occur in target localization. Fig. 4, is result of single-path and multi-path simulation on SNR = 20dB.

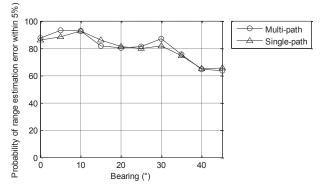


Fig. 4 Range estimation(multi-path VS single-path)

### 4. Conclustion

We propose closely-spaced hydrophone pairs array to find the underwater acoustic source location using time-delay at hydrophone pair. We derive the equation that is described as time-delay at closely-spaced hydrophone pair. There is no performance degradation when signal has multi-path delay. Through the simulation, highly efficient array is verified. For rigorous verification, far-/near- field conditions should be considered.

#### Acknowledgment

This research was a part of the project titled "Construction of Ocean Research Stations and their Application Studies", funded by the Ministry of Oceans and Fisheries, Korea. This work also was supported by the project "Study on geoacoustic property of sediment layer at shallow water in the South Sea and Yellow Sea" (PE99331) at Korea Institute of Ocean Science and Technology (KIOST).

## References

- 1. G. C. Carter: IEEE Transactions on acoustics, speech, and signal processing. vol. ASSP-29, no. 3, (1981) pp. 463-470.
- B. G. Ferguson and R. J. Wyber: OCEANS, 2001. MTS/IEEE Conference and Exhibition. Vol. 4, (2001) pp.2359-2365.
- 3. Qihu Li: Digital Sonar Design in Underwater Acoustic : Principles and Applications(Springer, 2012) p.430-431.